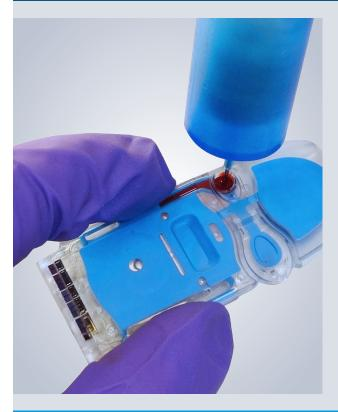


## THE i-STAT® DISPENSING TIP PROVIDES AN EASY CARTRIDGE-FILLING SOLUTION

## THE i-STAT DISPENSING TIP:



- Simply slide the Dispensing
  Tip onto any type of evacuated
  phlebotomy tube to dispense blood
  into the *i-STAT* cartridge; the
  Dispensing Tip allows the tube to
  remain closed, reducing the risk of
- blood application

  The end of the Dispensing Tip aligns with the cartridge port to allow the end-user to accurately

■ allows accurate, controlled

blood-aerosols

dispense the desired amount of blood

eliminates unnecessary steps
Intuitive design streamlines the

blood-transfer process

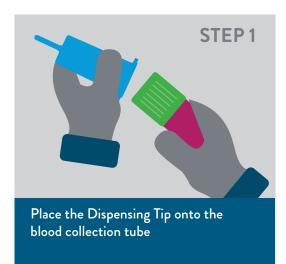
Designed with the *i-STAT* end-user in mind, the *i-STAT* Dispensing Tip streamlines the blood transfer process to the *i-STAT* cartridge

PORTABLE BLOOD ANALYSER

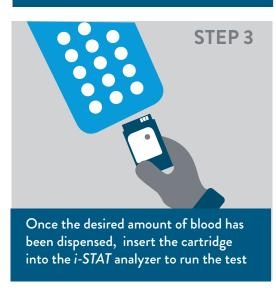
i-STAT® System

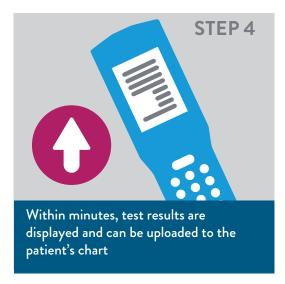


## SIMPLE STEPS: OVERVIEW USING THE i-STAT DISPENSING TIP









See Instructions for Use for more detailed directions and follow Universal Precautions when handling blood.

For in vitro diagnostic use only.

Not all products are available in all regions; check with your local representative for availability in specific markets.

## ORDERING THE I-STAT DISPENSING TIP IS EASY

To order, call 1-800-323-9100 or contact your Abbott Point of Care sales representative

	DESCRIPTION	PACKAGING
<b>06F24-20</b> i-:	STAT Dispensing Tip	<b>100</b> /box

